## Age and Growth of Klamath River Green Sturgeon (Acipenser medirostris)

Prepared by:

Rodney J. Nakamoto

U. S. Forest Service Redwood Sciences Laboratory 1700 Bayview Drive Arcata, California 95521

and

Tom T. Kisanuki Greg H. Goldsmith U. S. Fish and Wildlife Service Coastal California Fish and Wildlife Office 1125 16th Street Arcata, California 95521

## Funded by:

U.S. Fish and Wildlife Service Klamath River Fishery Resource Office 12 15 South Main Street, Suite 212 Yreka, California 96097

Project # 93-FP-13 January 31, 1995

# Age and Growth of Klamath River Green Sturgeon (Acipenser medirostris)

Rodney J. Nakamoto
U. S. Forest Service
Redwood Sciences Laboratory
1700 Bayview Drive
Arcata, California 95521

Tom T. Kisanuki
Greg H. Goldsmith
U. S. Fish and Wildlife Service
Coastal California Fish and Wildlife Office
1125 16th Street
Arcata, California 95521

## Funded by:

U.S. Fish and Wildlife Service Klamath River Fishery Resource Office 1215 South Main Street, Suite 212 Yreka, California 96097

> Project # 93-FP-13 January 31, 1995

## DISCLAIMER

The mention of trade names of commercial products in this report does not constitute endorsement by the U.S. Forest Service or the U.S. Fish and Wildlife Service.

## TABLE OF CONTENTS

LIST OF TABLES
LIST OF FIGURES
ABSTRACT*iv
INTRODUCTION
STUDY AREA
METHODS
Field Procedures
Beach Seining
Net Harvest Monitoring
Laboratory Procedures
RESULTS
DISCUSSION
RECOMMENDATIONS
LITERATURE CITED

## LIST OF TABLES

Ť	a	b	1	e

1.	Regression equations developed for the relationship
	between fork length (fl, cm) and total length
	(tl, cm) of green sturgeon (Acipenser medirostris,
	Ayers) measured from the Klamath River, California,
	1990-1993 *

## LIST OF FIGURES

<u>Figure</u>	
1.	Map of the Klamath River and Yurok Indian Reservation
	depicting sample reacher 3
2.	Mean and range of length at age for sturgeon aged using
	the Optical Pattern Resoulution System (OPRS) and micro-
	fiche reader. Estimates using the microfiche reader are
	the average of two independent readings 8
3.	Length-frequency distribution (5 cm groupings) for male,
	female, and unknown sex green sturgeon measured from the
	Klamath River, California, 1990-9939
4.	Length-age relationship for male, female, juvenile, and
	unknown sex green sturgeon measured from the Klamath
	River, California, 1990-1993
5.	Length-frequency distributions of green sturgeon measured
	as part of the beach seining and Native American gill net
	harvest monitoring activities conducted by the U.S. Fish
	and Wildlife Service, Arcata, California, in the Klamath
	River for periods 1979-1982 and 1990-199312
6.	Mean, range, and sample size for total lengths of male
	and female green sturgeon measured from the Klamath River,
	California, 1980-1982 and 1990-1993*
7.	Mean length at age for green sturgeon measured from the
	Klamath River, California, between 1980-1982 and 1990-199316

#### ABSTRACT

During 1990 through 1993, green sturgeon (Acipenser medirostris) pectoral fin rays and biological data were collected as part of the Native American gill net harvest monitoring program and beach seining program conducted by the U.S. Fish and Wildlife Service (USFWS), Coastal California Fish and Wildlife Office (CCFWO), in the Klamath River, California. These data were utilized jointly by the U.S. Forest Service, Redwood Sciences Laboratory (RSL) and CCFWO to assess the age and growth of Klamath River green sturgeon. This project was funded by the Klamath River Basin Fisheries Task Force, a program funded through the USFWS' Klamath River Fisheries Resource Office, in Yreka, California.

Pectoral fin rays from 154 green sturgeon were sectioned and aged by two independent readers. Thirty-four percent of the age estimates differed by less than two years. Sixty-six percent differed by less than five years. The irregular shape of the fin ray combined with close spacing and discontinuity of the circuli and incorporation of secondary fin rays contributed significantly to the variability in age estimates between readers. Upstream migrant female green sturgeon were less numerous, older, and longer than male sturgeon.

Green sturgeon harvest and life history data suggest that male sturgeon become sexually mature sometime after reaching 120 centimeter (cm) total length; while female sturgeon mature after attaining approximately 145 cm total length. The results suggest that green sturgeon life history can be divided into three general phases: 1) freshwater juveniles (\(\leq 3\) years old); coastal migrants (3-13 years old for females and 3-9 years old for males; and adults (\(\req 13\) years old for females and \(\req 9\) years old for males).

#### INTRODUCTION

During 1992, the U.S. Fish and Wildlife Service, Coastal California Fish and Wildlife Office (CCFWO), and the U.S. Forest Service, Redwood Science Laboratory (RSL) were jointly funded through the Klamath River Basin Fisheries Task Force to conduct an age and growth investigation on green sturgeon (Acipenser medirostris) from the Klamath River. This Task Force wan created under the provision of the passage of the 1986 Klamath River basin Conservation Area Fishery Restoration Program (P.L. 99-552). This public law was initiated to restore the anadromous fish stocks of the Klamath River basin, and to offset the effects of dams, floods, timber harvest, mining, and other detrimental impacts (Klamath River Basin Fisheries Task Force 1991).

Within California, green sturgeon have been reported in the Sacrmento, Eel, Klamath and Trinity river systems. Presently, green sturgeon have disappeared from the Eel River. Green sturgeon tend to spend much of their life in the ocean (Chadwick 1959, Miller 1972), returning to freshwater streams to spawn. Tagging information suggests that there is significant interchange among green sturgeon populations along the Pacific Coast (Chadwick 1959). Klamath and Trinity river green sturgeon are unique in that they represent the only California population which migrate significant distances upstream (Fry 1973). Currently, information pertaining to green sturgeon biology is scarce (Houston 1988). The USFWS has identified green sturgeon as one of five stocks of special concern due to their depressed stock status (USFWS 1988). Further, Moyle (1989) identified green sturgeon in California as a species of uncertain status needing additional investigation.

Basic information pertaining to the ecology of any fishery population is essential for effective management. The scarcity of information pertaining to green sturgeon ecology is a significant barrier to developing an effective management plan for this species. The objectives of this study were to:

- 1. Define the age composition of sturgeon harvested in the 1990-1993 Klamath River gill net fishery.
- 2. Define the age composition of green sturgeon captured incidentally in CCFWO's 1989-1990 beach seining project in the Klamath River estuary.
- 3. Provide descriptive growth data on Klamath River green sturgeon.
- 4. Determine the utility of pectoral fin ray sections in estimating the age of green sturgeon.

- 5. Examine the utility of using Optical Pattern Recognition System (OPRS) for age and growth interpretation work of green sturgeon.
- 6. Expand the current biological database on green sturgeon.

#### STUDY AREA

The Klamath River originates in Oregon and flows in a southwesterly direction into California. The Klamath River drains approximately 14,400 square kilometers (km²) and 26,000 km² in Oregon and California, respectively. Iron Gate Dam on the Klamath River at river kilometer (rkm) 306, and Lewiston Dam on the Trinity River (rkm 179) represent the upper limits of anadromous Salmonid migration in these basins.

The Klamath River has historically supported large runs of anadromous fish such as chinook salmon (Oncorhvnchus tshawvtscha), steelhead trout (Q. mykiss), eulachon (Thaleichthys pacificus), Pacific lamprey (Entosphenus tridentata), and smaller runs of coho salmon (0. kisutch) and green sturgeon Acipenser medirostris). These fisheries have significantly contributed to subsistence, sport, and commercial fisheries in California. Generations of Native Americans have utilized fishing grounds in the Klamath River basin. Salmon, steelhead, and sturgeon have historically provided the mainstay of the Native American economy and culture in the area (Bearss, 1981).

#### METHODS

### Field Procedures

Sturgeon data and biological samples were collected from the mouth of the Klamath River, upstream 70 rkm to the river's confluence with the Trinity River, at Weitchpec, CA. The Klamath River flows through the Yurok Indian Reservation throughout this distance (Figure 1). The data and samples were collected in conjunction with the Native American gill net harvest monitoring and beach seining activities conducted by the CCFWO, Arcata, California, during the 1990-1993 seasons.

Beach Seining. The beach seining program in the Klamath River estuary was conducted to target the adult run of fall chinook salmon. This program was terminated after the 1990 season. During the 1990 season the sampling period extended from July 23 to October 2. Seining times for the 1990 season varied daily to target the tidal period from before slack low tide to immediately after the slack low tide. Seining schedules were conducted during daylight hours. Sturgeon catch during the beach seining operation was

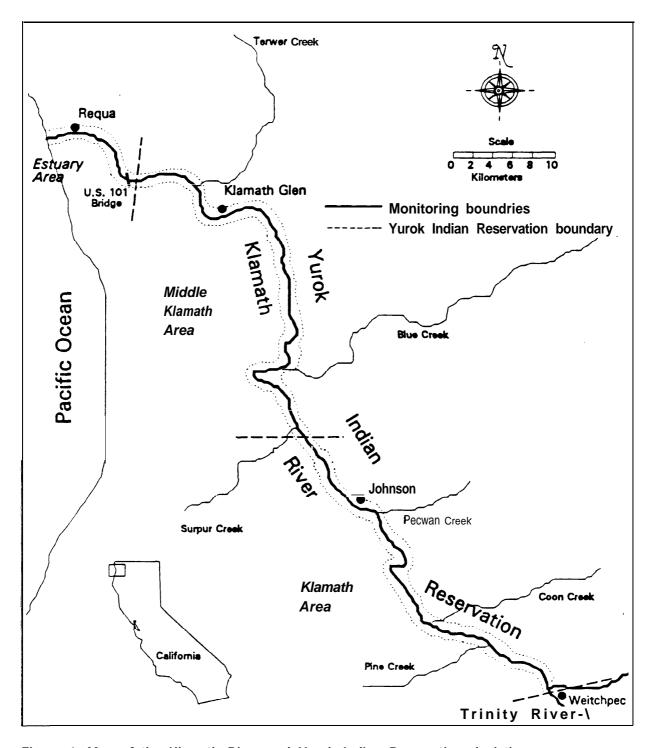


Figure 1. Map of the Klamath River and Yurok Indian Reservation depicting sampling reaches.

largely dependent on the physical characteristics of the seining site. Those sites which were characterized as off-channel, slow-water habitats favored sturgeon capture. A 150 meter (m) x 6 m beach seine net with a 5.4 cm bar mesh bag section was deployed with a jet boat, and retrieved to shore using gas-powered winches. Eight net sets were made each sampling day. Captured sturgeon were identified to species, measured for fork and total length, weighed, tagged with a Peterson disc tag, and a pectoral fin was excised prior to release. Fins were stored in plastic bags and frozen prior to conducting laboratory processing and analyses.

Net <u>Harvest Moitoring</u>. Coastal California Fish and Wildlife Office staff monitored the spring and fall Native American gill net fishery which target anadromous salmonids and sturgeon in the Klamath River. descriptions of the monitoring methodology are available in USFWS (1992). The spring monitoring period generally begins in early April, and concludes in The number of sturgeon captured was generally dependent on spring flows. High spring flows hamper the operation of the Native American gill nets resulting in lower harvest rates and therefore fewer sturgeon available The fall fishery monitoring begins in mid-July, and usually ends to measure. in latter September, although in some years, dependent upon fishing quotas, has extended into October and November. Gill net harvest information was collected by CCFWO crews from three contiguous areas (estuary, middle Klamath, and upper Klamath) of the Klamath River on the Yurok Indian Reservation The estuary area was defined as the lower 6 rkm, from the mouth (Figure 1). to the U.S. Highway 101 bridge. The middle Klamath area is from the 101 bridge to Surpur Creek, a distance of 27 rkm. The upper Klamath area constitutes the final 33 rkm, beginning at Surpur Creek and ending at the confluence with the Trinity River, at Weitchpec, CA.

During periods of allowed fishing, CCFWO crews surveyed gill net fishermen in the estuary at two hour intervals. Native American fishers were interviewed during each time stratum to obtain information on the number of each fish species caught, the type and number of nets fished, and the number of hours fished. Those fishes made available by the fishers for examination were identified to species, measured, weighed, examined for identification characteristics (fin-clips, tags, etc), and sampled for scales (salmonids) or pectoral fin rays (sturgeon). The fins were transported to the laboratory and frozen until processing. Sex determinations were made based on examination of gonads. In those cases when the gonads were not available for examination the sex was listed as unknown.

The fishery was monitored four to five days per week in the middle and upper Klamath areas during the allowed fishing period. CCFWO crews interviewed Native American fishers for netting effort and biological information, in the manner previous described.

#### Laboratory Procedures

Frozen pectoral fin rays were thawed in boiling water, and defleshed with a stiff brush. The leading fin ray was isolated, and allowed to air dry. The fin rays were mounted on plywood strips and thin-sectioned using a lapidary saw (Raytec, Jem Saw Model 45), in accordance to methods described by Brennan and Cailliet (1989). The fin ray sections were then adhered to a glass microscope slide using clear nail polish.

The fin ray sections were examined with a microfiche reader equipped with a 30x lens. Banding patterns on the fin ray sections were interpreted in accordance to criteria outlined by Brennan and Cailliet (1989). It was assumed that the combination of one translucent (formed during the summer) and one opaque (formed during the winter) band represented a single years growth. The authors examined the fin sections independently and assigned numerical values to indicate the number of summer growth (annular) bands for each individual fish.

A Optical Pattern Resolution System/tm (OPRS, BioSonics 1985) was employed to determine the feasibility and utility of this system in interpreting green sturgeon fin ray sections. This system utilizes a Ikegami (model ICD-4422) video camera linked to a Olympic BH2 microscope via a Olympic MTV-3 coupler. The camera interfaces with Biosonics OPRS software based on a 386 microcomputer. Prepared fin ray sections were placed in the microscope and the image was projected onto a video monitor. A reference line was drawn from the center to the posterio-lateral margin of the fin ray section and the software was allowed to select annular locations based on differential light transmission between winter and summer growth bands. The locations of each of the selected annuli were evaluated by the operator. All measurements for a particular fin ray were stored as records in a computer file.

## **RESULTS**

Between 1990 and 1993, 243 sturgeon were measured as part of the Native American gill net harvest monitoring program and 30 sturgeon were measured as part of the beach seining program on the Klamath River. Regression equations were developed for the relationship between fork length and total length for males, females, and males and females combined (Table 1). Examination of P statistics and correlation coefficients for the equations suggested that the combined male and female equation best explained this relationship.

The leading pectoral fin ray from 154 of the 243 sturgeon collected between 1990 and 1993 was prepared for age and growth assessment. Ages were assigned to 148 sturgeon by two independent readers. Thirty-four percent of the two age estimates differed by less than two years. Sixty-six percent of

Table 1. Regression equations developed for the relationship between fork length (fl and total length (tl, cm) of green sturgeon (Acipenser medirostris, Ayers) measures the Klamath River, 1990-193.

Sex	n	Model	r²	р
Male	<b>58</b>	tl = -2.0878 + 1.1202(fl)	0. 99	0. 0001
Femal e	33	tl = -8.3060 + 1.1597(fl)	0. 95	0. 0001
Combi ned/1	91	tl = -4.6131 + 1.1374(fl)	0. 98	0. 0001

<sup>&</sup>lt;sup>1</sup> Pooled males and females.

the ago estimates differed by less than 5 years. The average difference between ago assignments war4 year8 (range 0-19 years). The mean of readings assigned by reader 1 (21 years, range 1-45 years) was 1 year greater than the mean of readings assigned by reader 2 (22 years, range 2-54 years).

Age assignments for 115 of the 148 sturgeon were also made using the OPRS The average age assigned by the OPRS system was 29 years (range 1-72 Age assignments by the OPRS system were consistently older than the age assignments using the microfiche reader. OPRS age assignments averaged 8 years greater than the average age assignment using the microfiche reader. Total length variation within a given age war greater for those sturgeon aged using the OPRS system compared to those aged using the microfiche (Figure 2). In addition, the OPRS results suggested that between ages 1-9 total length (tl) remains nearly static. Greater magnification, image clarity, and the computer enhanced ability of the OPRS system to differentiate between light and dark banding patterns may have resulted in the counting of false or incomplete annuli which resulted in the greater variability in the length-age relationship. Due to the greater variability in the data noted for the *OPRS* readings and the poor relationship at young ages, the average of the two microfiche readings will be used for further discussions of age.

Weight information was collected in conjunction with fork length (fl) data for 56 males, 31 females and 23 individuals of undetermined sex. Male sturgeon averaged 58 kilogram8 (kg) (range 20-112 kg) while female sturgeon averaged  $94\,kg\,(range\,$  29-148 kg). The relationship between fork length and weight, and total length and weight were described by:

```
weight = -27.9903 + 0.0039(fork length')
n = 90
r²= .85
p < 0.0001
weight = -20.0434 + 0.0027(total length²)
n = 110
r²= .58
p < 0.0001</pre>
```

Sex was determined for 165 individuals between 1990-1993. Female sturgeon were less abundant, older, and significantly longer than male sturgeon (Figures 3, 4). Female sturgeon averaged 32 years old (range 22-46 years) while males averaged 23 years old (range 9-45 years).

Sturgeon <60 mm tl were collected primarily during the beach seining operations within the Klamath River estuary. The beach seining operation was discontinued after the 1990 season. During 1990, 27 small green sturgeon were captured. These fish averaged 52 mm tl (range 32-66 mm tl). Age estimates for these individuals indicated that these individuals averaged 3 years old (range 1-4 years old). Previous years' data indicate that within the

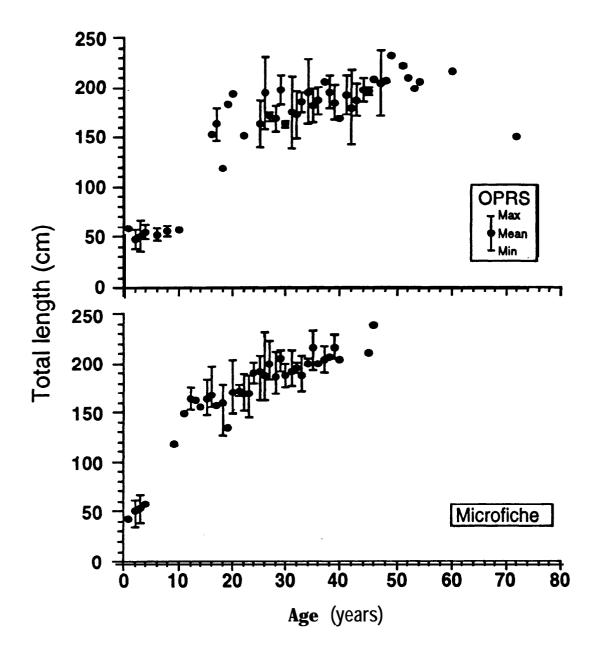


Figure 2. Mean and range of length at age for sturgeon aged using the Optical Pattern Resolution System (OPRS) and microfiche reader. Estimates using the microfiche reader are the average of two independent readings.

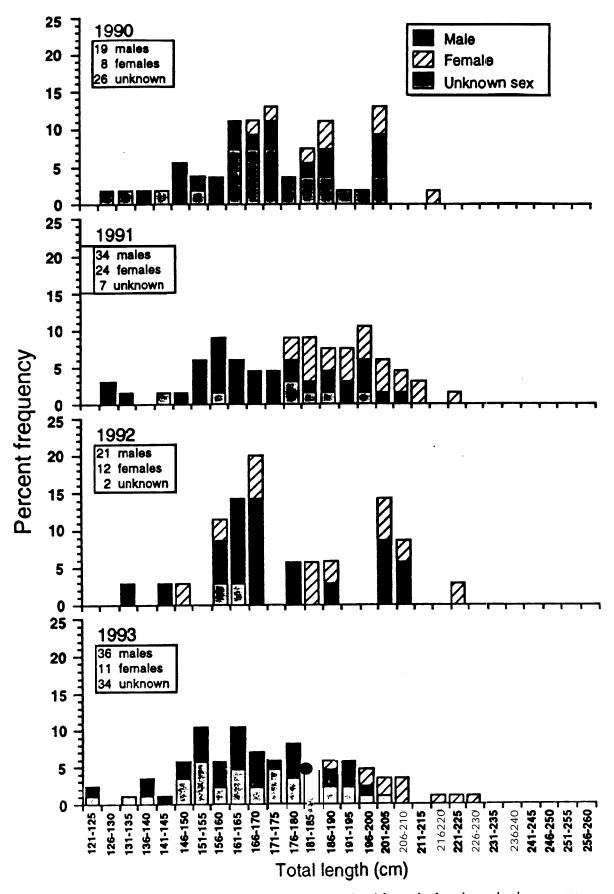


Figure 3. Length-frequency distribution (5 cm groupings) for male, female, and unknown sex green sturgeon measured from the Klamath River, California, 1990-1993.

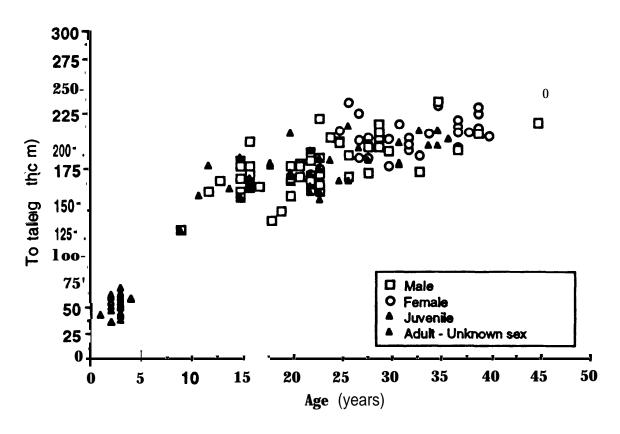


Figure 4. Length-age relationship for male, female, juvenile, and unknown sex green sturgeon measured from the Klamath River, California, 1990 - 1993.

Klamath River estuary the abundance of these small sturgeon peaks between July and September. Juveniles generally spend up to 3 years in freshwater prior to migrating to sea, primarily during the summer-fall period (Emmettet al. 1991, USFWS).

A conspicuous lack of individuals measuring between 71-115 mm was observed in the length-frequency distribution for sturgeon collected between 1990 and 1993 (Figure 5). Similar length-frequency distributions were obtained by the USFWS (1982, Figure 5). Previously published information suggests that individuals within this size range are migratory marine residents and seldom venture into freshwater.

We further examined data collected on 610 green sturgeon measured in the Klamath River between 1980 and 1993. Previously published information indicates that green sturgeon can reach 230 cm fl (256 cm tl) and 159 kg (Hoyle 1976). However, they seldom exceed 130 cm fl (144 cm tl) and 45 kg (Skinner 1962). Within this study, 431 of the 610 individuals exceeded 130 cm fl (mean 160 cm, range 132-233 cm).

We compared the lengths of male and female sturgeon measured between 1980-1982 to those measured between 1990-1993 (Figure 6). The results demonstrate that the patterns noted between 1990-1993 were ● similar to those noted between 1980-1982. Female sturgeon were generally larger and less numerous than male sturgeon.

#### DISCUSSION

Significant difficulties were encountered in aging the pectoral fin ray The annular patterns consisted of alternating dark and translucent The wide dark bands result from the abundant formation of connective tissue during the summer, converted later to bone tissue; the narrow translucent bands correspond to the period of metabolic inactivity during the winter (Brennan and Cailliet 1991). Examination of the prepared fin ray sections using a microfiche reader revealed that annular patterns within the sections were extremely difficult to differentiate. The irregular shape of the fin ray combined with close spacing and discontinuity of the circuli and incorporation of secondary fin rays made confident age assessment difficult. These difficulties have been encountered by other researchers (Roussow 1957, USFWS 1983, Brennan and Cailliet 1989). The observed variability in sturgeon size at each age appears to be characteristic of sturgeon studies (Semakula and Larkin 1968, Kolhorst et al. 1980, USFWS 1983). Kolhorst et al. (1980) suggested that size variation at each age may be real. The reduced growth rates of older fish and prespawning age fish, formation of spawning checks, long migrations or adverse environmental conditions may contribute to decreased ability to accurately assess age from pectoral fin ray sections

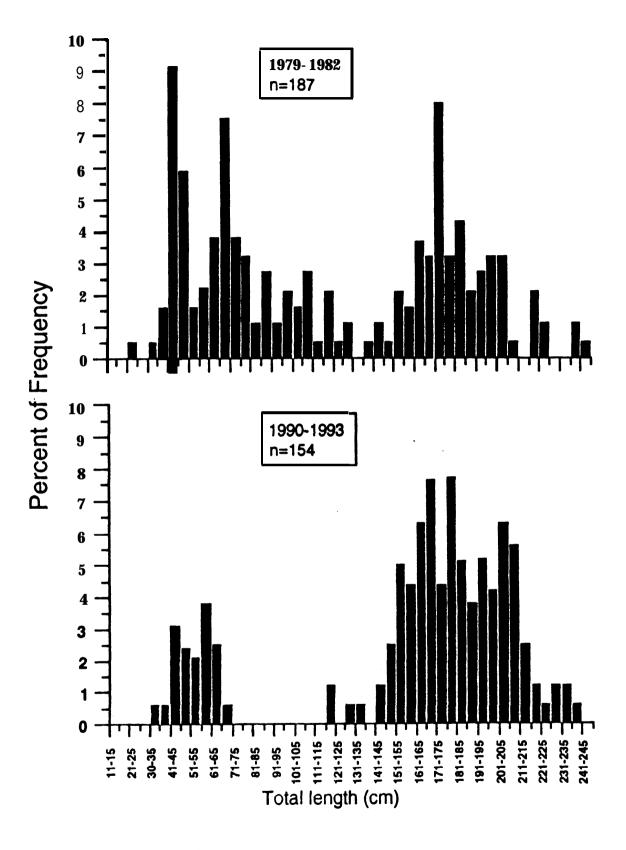


Figure 5. Length-frequency distributions of green sturgeon measured as part of the beach seining and Native American net harvest monitoring monitoring activities conducted by the U.S. Fish and Wildlife Service, Arcata, California, in the Klamath River for periods 1979-l982 and 1990-l993.

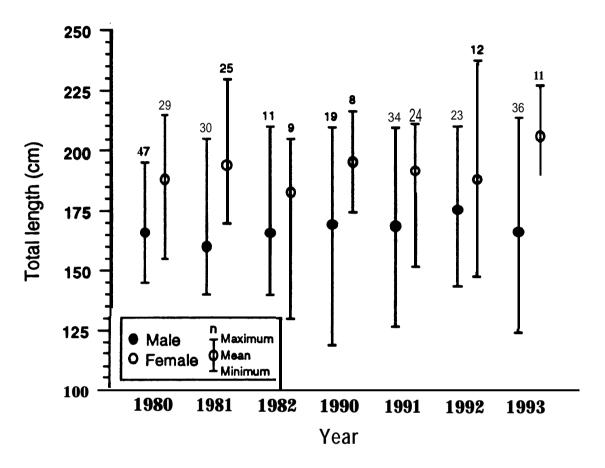


Figure 6. Mean, range, and sample size for total lengths of male and female green sturgeon measured in the Klamath River, California, 1980-1982 and 1990-1993.

(Roussow 1957, Sokolov and Malyutin 1978, Kolhorst et al. 1980, Keenlyne and Jenkins 1993, Rein and Beamesderfer 1994).

The relative rarity of males between ages 3-9 years and females between the ages of 3-13 years suggests that these individuals spend relatively little time in freshwater. Within the Klamath River these individuals are usually observed between July and October (USFWS 1982, 1983, 1992). Previous reports have documented the marine migratory behavior of subadult and adult green sturgeon. Green sturgeon tagged in San Pablo Bay were recovered as far north as Gray's Harbor and as far south as Santa Cruz (Chadwick 1959; Miller 1972). Roedel (1941) reported the capture of agreen sturgeon weighing 3.3 kg offshore between the towns of Huntington Beach and Newport, CA. Chadwick (1959) concluded that there is considerable interchange between green sturgeon populations along the Pacific Coast.

Females under 145 cm tl did not appear in the record. The smallest female sturgeon sampled between 1990 and 1993 was 148 cm tl. Size selectivity of the gill net would not preclude capture of females smaller than 145 cm tl as individuals under this size are commonly caught. The absence of small females in the harvest suggests that either prior to reaching 145 cm tl gonadal development was insufficient to determine sex or that females return to freshwater sometime after reaching 145 cm tl. This length would correspond to an age of about 13 years old. Males generally appeared in the harvest record after reaching 120 cm tl (8 years old). The size at which males mature is questionable as the gill net sampling efficiency is biased toward individuals greater than 120 cm tl. In addition, sex determination was based on gonadal observations. In many cases individual sturgeon less than 120 cm tl may have been caught but due to their small size they were released. In these cases, the observers would not have been able to determine sex. Although the length frequency distribution suggests that male sturgeon may begin spawning sometime after reaching 120 cm tl, this conclusion is tentative; male sturgeon may become reproductively active prior to reaching 120 cm tl.

The data suggests that male green sturgeon may become reproductively mature at a younger age than female green sturgeon. Differences in age at first spawning between sexes have been noted for other sturgeon species. Semakula and Larkin (1968) noted that the age at first spawning for white sturgeon (Acioenser transmontanus) from the Frasier River is 11-22 years (81-137 cm tl) for males and 11-34 years (81-231 cm tl) for females. Roussow (1957) reported age at first spawning for lake sturgeon (Acioenser fulvescens) in Canada varied between 12-19 years and 14-23 years for males and females, respectively. Keenlyn and Jenkins (1993) reported that male pallid sturgeon mature at ages 5-7 years while females may begin spawning sometime after 17 years old.

The use of pectoral fin rays for estimating the age of sturgeon was not a precise method. However, these results do not totally discount the utility of this method. Comparison of the length-age relationship reported by the USFWS (1983) to the relationship obtained in the herein reveals that the relationehips are very similar (Figure 7). The similarity in the relationships adds more strength to the utility of pectoral fin ray analysis. The pectoral fin ray analysis offers a simple and practical tool for fisheries The pectoral fin rays can be obtained without sacrificing the managers. sturgeon. Green sturgeon are a long-lived species, with a life span of several decades. Age estimates for nearly 70% of the individuals differed by less than 5 years. The results of this study and previously published information suggest that green sturgeon life history can be divided into three general phases: 1) freshwater juvenil(≤3 years old), 2) coastal marine migrants (3-9 years for males, 3-13 years for females) and 3) adults. research aimed at investigating spawning periodicity, fecundity, survival, and the degree to which adults may use rivers other than their natal rivers for reproduction is needed in order to effectively manage this long-lived species.

#### RECOMMENDATIONS

The OPRS system may be a valuable tool for green sturgeon age assessment. The computer assisted technology offers a fast and precise means of fin ray interpretations. In contrast to the microfiche, the OPRS may over-estimate the age of sturgeon. This was attributed to the acute discriminatory abilities of the OPRS system. Additional experimentation and calibration may be necessary to fully utilize this technology for age analyses of sturgeon fin rays. The utility of this system should be further explored.

The use of pectoral fin rays in this study for estimating the age of sturgeon was not a precise method. However, the observed variability between age estimates does not totally discount the utility of this method. The use of fin rays offers a simple and practical tool for fishery managers. The fin rays can be obtained without sacrificing the sturgeon. The fin rays are readily sectioned, and most managers possess the skills necessary to perform the age interpretation work. Green sturgeon are long-lived, with a life span of several decades. Age determination increased in difficulty with increased age of the sturgeon. At present, fin ray analysis is the most readily available method of estimating sturgeon age. This method in conjunction with biological data is extremely useful for estimating the age at which these fish become reproductively mature.

The use of a high quality lapidary saw with a micro-adjustable feed ramp is imperative for producing precise, thin cross sections. The saw utilized in this study was marginal, and had to be modified with a "home-made" feed

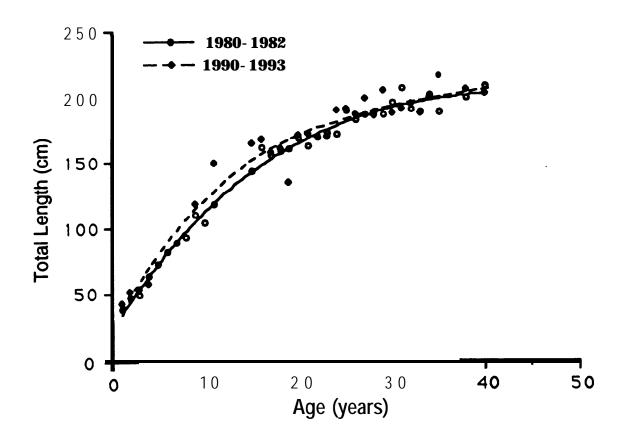


Figure 7. Mean length at age for green sturgeon sampled from the Klamath River, California, between 1980-1982 and 1990-1993.

mechanism. We found it difficult to produce consistant cross sections, thus necessitating repeated ● efforts. The inability of the operator to smoothly feed the fin rays stemmed from the inferior mechanism.

Initiation of sturgeon tagging programs in order to provide validation for aging techniques, and information pertaining to the recurrence of l spawning and dispersion along the Pacific coast would be helpful. Application of external tags in conjunction with biological markers (much as tetracycline) would allow age validation, and provide empirical information on growth rates, and migration characteristics. The external tags would help identify whether

rivers and bays, and whether green sturgeon utilize multiple natal waters.

Continuation of data collection in conjunction with the Native American gill net fishery is recommended. On-going data needs include collection of length-weight data, sex ratios, and gonadal development and fecundity. This long-term information is necessary to monitor any potential changes in the sturgeon age and size composition, and sex ratio. Consideration of the timing of collection of fin ray samples may increase the accuracy of age estimation. Rein and Beameederfer (1994) noted that within the Columbia River system, fin rays should be collected either before May or after July in order to better ensure that annular formation was complete.

In conjunction with age and growth assessment work, conducting genetic stock identification work on green sturgeon would be very helpful towards the defining potentially distinct Pacific coast populations. Green sturgeon are assumed to be highly migratory, are they utilizing multiple natal streams? Are there distinct populations of green sturgeon, or one common gene pool? Answers to these questions would have profound implications for the future of sturgeon management.

There is considerable need to understand the biology of green sturgeon, yet most government agencies are constrained by budgetary and personnel limitations. We recommend that fishery managers coordinate, and utilize an integrated approach to share research needs and costs. This coordination would prevent work duplication and promote comparable data.

#### LITERATURE CITED

- Bearss, B.C. 1981. Historical resourcs study Hoopa-Yurok fisheries suit, Hoopa Valley Indian Reservation - Del Norte and Humboldt Counties, California. Denver Service Center. Denver, Colorado. 443 pp.
- BioSonics Inc. 1985. Optical pattern recognition system Data acquisition program manual. Vestion 1.10. 3670 Stone Way North, Seattle, Washington 98103.
- Brennan, J.S. and G.X. Cailliet. 1989. Comparative age-determination techniques for white sturgeon in California. Transactions of the American Fisheries Society 118:296-310.
- Chadwick, H. K. 1959. California sturgeon tagging studies. California Fish and Game 45:297-301.
- Cuerrier, J. P. 1951. The use of pectoral fin rays for determining age of sturgeon and other species of fish. Canadian Fish Culturist 11:10-18.
- Emmett, R. L., S. A. Hinton, S. L. Stone, and X. E. Monaco. 1991.

  Distribution and abundance of fishes and invertebrates in west coast estuaries Volume II: Species life history summaries. ELMR Rep. No. 8. NOAA/NOS Strategic Environmental Assessments Division, Rockville, XD, 329 p.
- Houston, J. J. 1988. Status of the green sturgeon, <u>Acipenser medirostris</u>, in Canada. Canadian Field Naturalist 102:286-290.
- Keenlyn, K. D. and L. G. Jenkins. 1993. Age at sexual maturity of the pallid sturgeon. Transactions of the American Fisheries Society 122:393-396.
- Klamath River Basin Fisheries Task Force. 1991. Long range plan for the Klamath River basin conservation area fishery restoration program. USFWS. Yreka, CA.
- Kohlhorst, D. W., L. W. Miller, and J. J. Orsi. 1980. Age and growth of white sturgeon collected in the Sacramento-San Joaquin Estuary, California: 1965-1970 and 1973-1976. California Fish and Game 66:83-95.

- Miller, L. W. 1972. Migrations of sturgeon tagged in the Sacramento-San Joaquin Estuary. California Fish and Game 58:102-106.
- Hoyle, P.B. 1976. Inland fishes of California. University of California Press, Berkeley, Los Angeles, London. 405 pp.
- Moyle, P.B., J.E. Williams, and B.S. Wikramanayake. 1989. Fish species of special concern in California. California Department of Fish and Game. Inland Fisheries Division, Rancho Cordova, CA. Contract No. 7337. 222 pp.
- Rein, T. A. and R. C. Beamesderfer. 1994. Accuracy and precision of white sturgeon age estimates from Pectoral fin rays. Transactions of the American Fisheries Society 123~255-265.
- Roedel, P. M. 1941. A sturgeon in southern California waters. California Fish and Game 27:191-197.
- Roussow, G. 1957. Some considerations concerning sturgeon spawning periodicity. Journal Fisheries Research Board Canada 14:553-572.
- Semakula, S. N. and P. A. Larkin. 1968. Age, growth, food, and yield of the white sturgeon (<u>Acipenser transmontanus</u>) of the Fraser River, British Columbia. Journal Fisheries Research Board Canada 25:2589-2602.
- Skinner, J. E. 1962. An historical view of the fish and wildlife resources of the San Francisco Bay area. California Department Fish, Game Water Projects Branch Report 1. 225 pp.
- Sokolov, L.I. and V. S. Malyutin. 1978. Features of the population structure and characteristics of spawners of the Siberian sturgeon,

  <u>Acipenser baeri</u>, in the spawning grounds of the Lena River. Journal

  of Ichthyology 17:210-218.
- U.S. Fish and Wildlife Service. 1983. Klamath River fisheries investigation program, annual report 1982. Fisheries Assistance Office, Arcata, California. 153 pp.
- . 1984. Klamath River fisheries investigation program, annual report 1983. Fisheries Assistance Office, Arcata, California. 133 pp.

1992. Klamath River fisheries assessment program, annual report 1990 & 1991. Coastal California Fishery Resource Office, Arcata, California. 73 pp.

